COMFORT CRUISER

(\$2,395.00 to \$3,045.00)

The Comfort Cruiser is the original Pedego. It's been turning heads and making people smile for ten years running.



FRAME OPTIONS AND COLOURS



TIRE/WHEEL OPTION



BATTERY OPTIONS



Notes

When you buy a Pedego, you're investing in:



The peace of mind of an industry leading two year warranty



Smart design and exceptional quality that lasts



Friendly customer care that goes the extra mile





KEY FEATURES




MADE FOR YOU

The first thing you notice when you ride an Comfort Cruiser is how comfortable you feel. You'll swear it was made just for you – because it was! The most important part of any Pedego is the person riding it, and the Comfort Cruiser is built with only one thing in mind: YOU.

USER-FRIENDLY

The Comfort Cruiser is fully loaded with user-friendly features that make riding even more fun. From the simple pleasure of a built-in bell, to innovative Smart Bike Technology including a bluetooth connected smartphone app; we've thought of everything!





BREATHTAKING PERFORMANCE

- A whisper quiet, 500 watt motor delivers best in class acceleration and hill climbing. The sensation of power it gives you is exhilarating.

- A state-of-the-art 36 volt battery uses the same advanced lithium-ion cells as an electric car. It weighs less than a housecat and can take you up to 70 kilometres on about 10 cents worth of electricity.



SMALL DETAILS MAKE A BIG DIFFERENCE



1. Comfort & Style Cruiser frame geometry provides a comfortable, upright riding position.



2. Relaxed Handlebars

Wide, swept back handlebars allow you to sit back and relax.



4. Rear Light

Built-in rear light for your safety and convenience.



5. Quality Components

Disc brakes, seven gears, sturdy kickstand, heavy-duty spokes, and more.



3. Comfy Seat

Soft saddle provides cushioning where it matters most.

More Notes...



SPECIFICATIONS

Electronics	
MOTOR	SILVER 36V BRUSHLESS GEARED REAR HUB MOTOR; 500 WATT NOMINAL POWER RATING; 35NM TORQUE; QUICK DISCONNECT CABLE WITH WATERPROOF CONNECTION.
BATTERY	36 VOLT 10 OR 15 AMP HOUR WITH PREMIUM LITHIUM ION 18650 CELLS; SMART BIKE TECHNOLOGY WITH ESB APP INTEGRATION; AUTO SLEEP FUNCTION AND BLUETOOTH CONNECTIVITY.
CHARGER	3 AMP SMART CHARGER WITH INTERNAL FAN AND CHARGE INDICATOR LIGHT.
CONTROLLER	36 VOLT 18 AMP SINE WAVE CONTROLLER WITH CUSTOM SOFTWARE AND WATERPROOF CONNECTIONS.
THROTTLE	TWIST AND GO THROTTLE WITH WATERPROOF CONNECTION; 3 LED BATTERY LEVEL INDICATOR; INTEGRATED PUSH BUTTON POWER SWITCH.
TOP SPEED	32 KM/H WITH MOTOR ASSISTANCE ONLY.

	•		•	
11	r۱	ίοτ	rai	n
$\boldsymbol{\nu}$		r_{c}	lai	

DERAILLEUR	SHIMANO ACERA RD-M360 7-SPEED, FULL METAL CONSTRUCTION AND TEFLON COATED BUSHINGS.
CASSETTE	SHIMANO HYPERGLIDE HG20 7 SPEED 12-32T; SMOOTH, LIGHT AND RELIABLE SHIFTING PERFORMANCE.
SHIFTER	SHIMANO FT55 TOURNEY RIGHT HAND THUMB SHIFTER WITH EASY TO READ GEAR DISPLAY.
BOTTOM BRACKET	68MM x 127.5MM SQUARE TAPER SPINDLE WITH SEALED CARTRIDGE BEARINGS; STEEL CUPS AND BODY.
CHAIN	SHIMANO HG40 1/2"x3/32" 128 LINKS WITH INNER PLATE CHAMFERING.
CRANK	SILVER 3 PIECE CRANK WITH 3/32" 44T INTEGRATED CHAINRING; 170MM FORGED ALUMINUM CRANK ARMS.
PEDALS	SILVER PEDEGO ALUMINUM PLATFORM PEDAL; 9/16" SPINDLE; POLYMER DU BUSHING; INTEGRATED PEDAL REFLECTORS.



SPECIFICATIONS

_		_	
R	ra		DC
L	la		C 3

AVID BB7 MOUNTAIN MECHANICAL DISC BRAKES; INTUITIVE EASY TO USE ADJUSTABILITY;
DUAL KNOB PAD ADJUSTMENT; TRI-ALIGN CALIPER POSITIONING SYSTEM; INTEGRATED CABLE
STOP SPRING TENSION ADJUSTMENT.LEVERSTEKTRO ERGONOMIC LEVER WITH RUBBER FINGER PADDING; INTEGRATED LEFT HAND BELL;
INTEGRATED MOTOR CUT OFF SWITCH FOR MAXIMUM SAFETY.PADSAVID METAL SINTERED WITH STEEL BACKING PLATE; OE QUALITY FOR NO-COMPROMISE DISC
BRAKE PERFORMANCE.ROTORSAVID G2 CLEAN SWEEP; 180MM DIAMETER; G2 DESIGN HELPS DIRT AND GRIME FROM
ACCUMULATING ON BRAKE PADS.

Components

FRAME	6061-T6 ALUMINUM ALLOY; INTEGRATED REINFORCED REAR RACK FOR BATTERY AND STORAGE; INTERNAL CABLE AND WIRE ROUTING.
FORK	24" OR 26" RIGID HIGH TENSILE STEEL; 1 1⁄8" THREADED STEERER TUBE; DISC BRAKE AND FENDER MOUNTS.
HEADSET	SILVER 1 1/8" THREADED; EC34/28.6-26TPI EC34/30.
SEATPOST	SILVER 28.6MM x 300MM RIGID SEATPOST.
SADDLE	STANDARD: CRUISER STYLE SADDLE; OPTIONAL: EXTRA WIDE CRUISER STYLE SADDLE WITH SOFT FOAM; REAR FACING PEDEGO LOGO; 265MM L x 265MM W.
RIMS	24" OR 26" EXTRA STRENGTH DOUBLE WALL LIGHTWEIGHT ALUMINUM ALLOY; 12G X 36 HOLE.
SPOKES	SILVER HEAVY DUTY 12 GAUGE STAINLESS STEEL SPOKES WITH BRASS NIPPLES.
GRIPS	STANDARD: BLACK WEAR RESISTANT PEDEGO GRIPS OPTIONAL: PEDEGO SYNTHETIC LEATHER GRIP WITH HAND STITCHING AND FOAM PADDING; COLOUR MATCHED BALLOON PACKAGE.
HANDLEBAR	SILVER CRUISER STYLE; HI-TEN STEEL; 25.4MM STEM CLAMP DIAMETER; 26" CLASSIC 690MM WIDTH / 26" STEP THRU 620MM WIDTH / 24" STEP THRU 580MM WIDTH.
STEM	SILVER ALUMINUM QUILL STYLE; 100MM LENGTH; 30 DEGREE RISE; 25.4MM HANDLEBAR CLAMP DIAMETER; HEIGHT ADJUSTABLE 0-60MM; FOR 1 ¼" (28.6MM) THREADED STEERER TUBE.
TIRES	STANDARD: KENDA WHITE WALL 24" x 2.125" OR 26" x 2.3"; OPTIONAL: SCHWALBE FAT FRANK 26" x 2.35" WITH K-GUARD KEVLAR FLAT PROTECTION OR SCHWALBE BIG APPLE 24" x 2.0" WITH K-GUARD KEVLAR FLAT PROTECTION; SLIME INNER TUBE SEALANT; SCHRADER VALVE.



SPECIFICATIONS

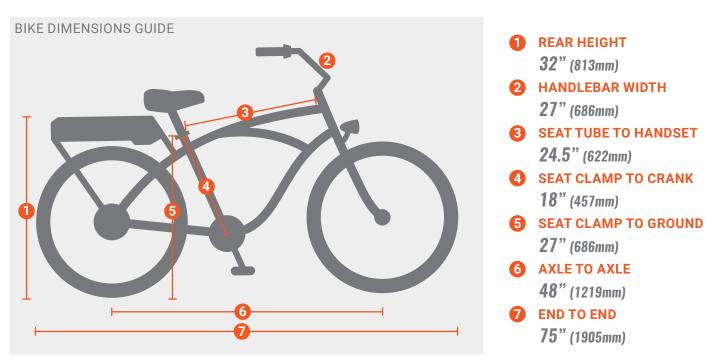
Extras

LIGHTS	REAR: LED BUILT INTO BATTERY; POWERED AND CONTROLLED BY MAIN BATTERY VIA PUSH BUTTON.
KICKSTAND	SILVER ALUMINUM ALLOY CENTER KICKSTAND; ADJUSTABLE LENGTH COMPOSITE FOOT.
TOOL KIT	CUSTOM PEDEGO TOOL KIT: 6" ADJUSTABLE WRENCH (UP TO 15MM), 12/13G SPOKE WRENCH, T25 TORX WRENCH, 6MM HEX WRENCH, 5MM HEX WRENCH WITH #2 PHILLIPS SCREWDRIVER, 4MM HEX WRENCH.
Weight	
BIKE (NO BATTERY)	STEP TRHU 26": 23 KG; CLASSIC 26": 23 KG.

*All bicycle weights do not include a battery. Due to manufacturing tolerances of the individual components the overall bike weight may vary +/- 5%.

DIMENSIONS

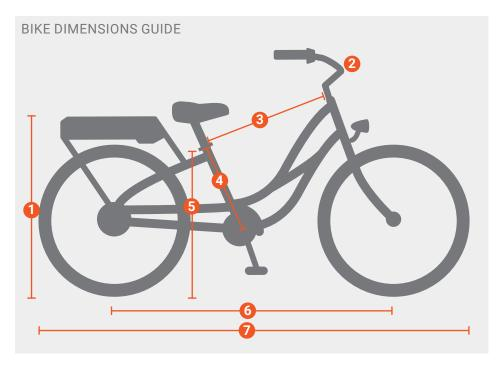
Comfort Cruiser Classic 26"



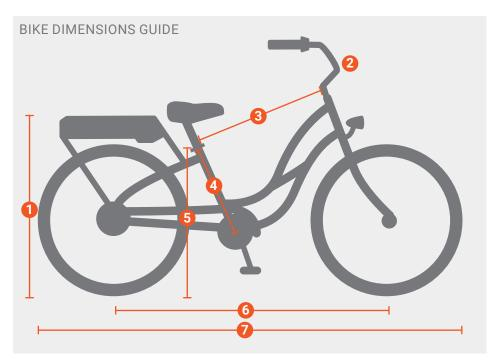


DIMENSIONS

Comfort Cruiser Step-Thru 24"



Comfort Cruiser Step-Thru 26"



- 1 **REAR HEIGHT** 29" (737mm)
- 2 HANDLEBAR WIDTH 23" (584mm)
- **3** SEAT TUBE TO HANDSET 22" (559mm)
- SEAT CLAMP TO CRANK 14" (356mm)
- **5** SEAT CLAMP TO GROUND 24" (610mm)
- 6 AXLE TO AXLE 45" (1143mm)
- **END TO END 69**" (1753mm)

- 1 **REAR HEIGHT** 31" (787mm)
- 2 HANDLEBAR WIDTH 25" (635mm)
- **3 SEAT TUBE TO HANDSET** 24.25" (616mm)
- SEAT CLAMP TO CRANK 16" (406mm)
- SEAT CLAMP TO GROUND 27" (686mm)
- 6 AXLE TO AXLE 48" (1219mm)
- END TO END
 75" (19050mm)

